





Get better at Math.
Get better at
everything.

Come experience the Cuemath methodology and ensure your child stays ahead at math this summer.





Adaptive Platform



Interactive Visual Simulations



Personalized Attention

For Grades 1 - 10



LIVE online classes by trained and certified experts.

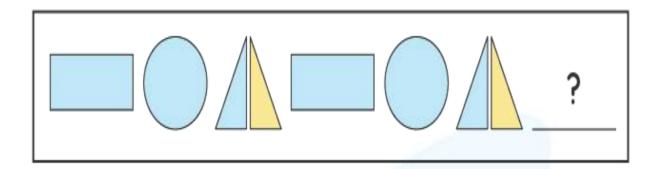
Get the Cuemath advantage

Book a FREE trial class




### **Pattern Worksheets for Kindergarten**


Q.1) Fill in the next shape to complete the pattern.



Q.2) Choose the correct fruit to complete the pattern.



Q.3) Fill in the missing food to make a pattern.

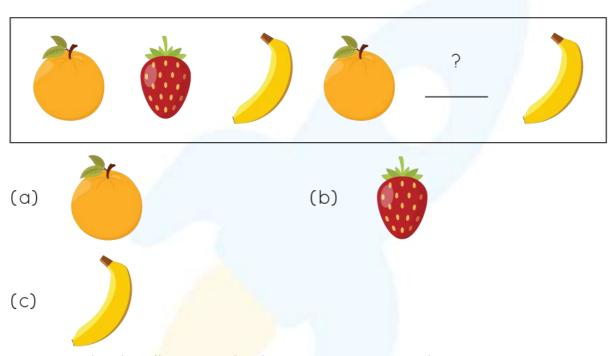




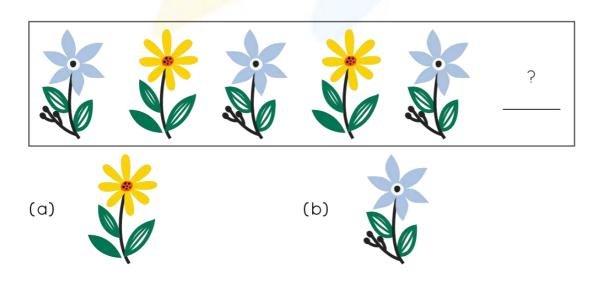
Q.4) What follows next, the pizza or the cake?



Q.5) Pick the correct fruit to fill in the blank:




Q.6) Circle the flower which comes next in the pattern:

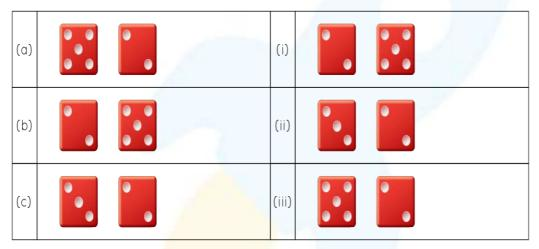




### Q.7) Match the following:



### Q.8) Can you match the dices?



Q.9) Fill in the missing shape according to the pattern.



Q.10) Write the next three numbers in the pattern.

8	9	10	8	9	10	 	



When you learn math in an interesting way, you never forget.



### 25 Million

Math classes & counting

### 100K+

Students learning Math the right way

### 20+ Countries

Present across USA, UK, Singapore, India, UAE & more.

## Why choose Cuemath?

"Cuemath is a valuable addition to our family. We love solving puzzle cards. My daughter is now visualizing maths and solving problems effectively!"

"Cuemath is great because my son has a one-on-one interaction with the teacher. The instructor has developed his confidence and I can see progress in his work. One-on-one interaction is perfect and a great bonus."

"I appreciate the effort that miss Nitya puts in to help my daughter understand the best methods and to explain why she got a problem incorrect.

She is extremely patient and generous with Miranda."

- Gary Schwartz

- Kirk Riley

- Barbara Cabrera

Get the Cuemath advantage

Book a FREE trial class

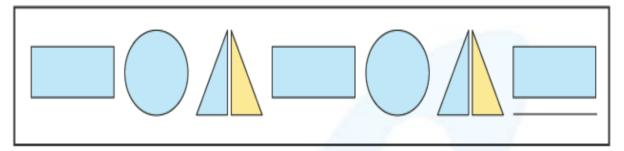





### **ANSWERS**

Q.1) Fill in the next shape to complete the pattern.


#### Solution:



Q.2) Choose the correct fruit to complete the pattern. Solution:



Q.3) Fill in the missing food to make a pattern. Solution:

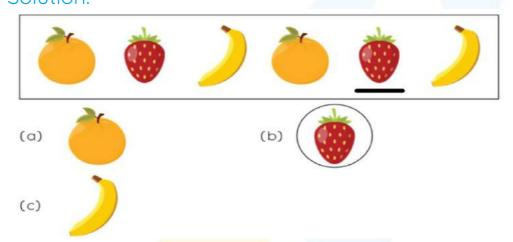




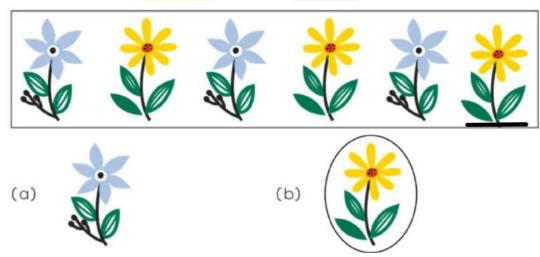
# Q.4) What follows next, the pizza or the cake? Solution:



# Q.5) Pick the correct fruit to fill in the blank: Solution:

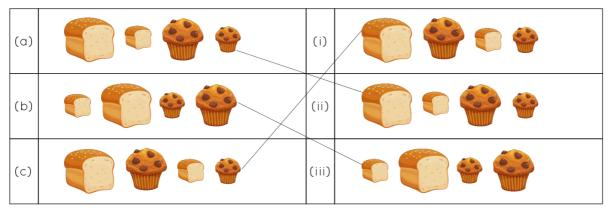


# Q.6) Circle the flower which comes next in the pattern: Solution:



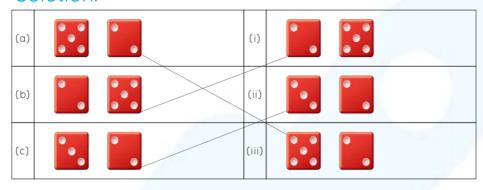
Q.7) Match the following: Solution:



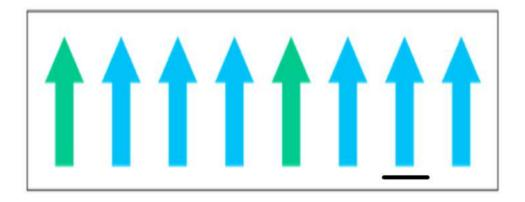


### Q.8) Can you match the dices?

#### Solution:



## Q.9) Fill in the missing shape according to the pattern. Solution:



Q.10) Write the next three numbers in the pattern.

#### Solution:

8	9	10	8	9	10	8	9	<u>10</u>



### **FUN FACT**

- 1. Patterns show us an order or an arrangement of objects.
- 2. Did you know that numbers are not created randomly? All numbers have a pattern that we can explore!
- 3. You can find patterns all around you! On the petals of flowers or even on the wings of a butterfly!

